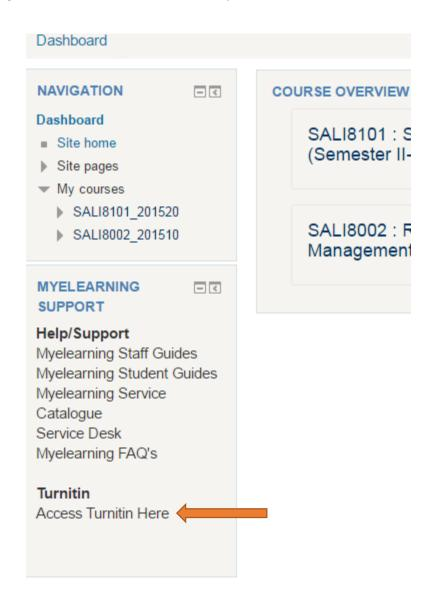
## Using Turnitin on Myelearning (v3): A guide for Students

Compiled by the Myelearning Team Campus IT Services June 2016

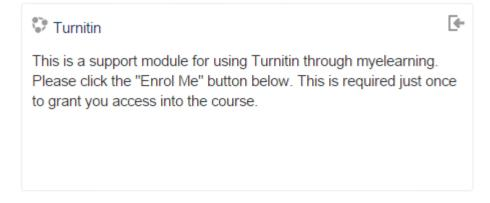
### Step 1: Login to Myelearning.

You may enter an existing course with a Turnitin Assignment as setup by your lecturer, or use the generic Turnitin course to self-check your work.



## Step 2: If this is the first time you're accessing this course, enrol yourself into the course.

No key is required, simply click the blue "Enrol Me" button. This is a one-time activity.



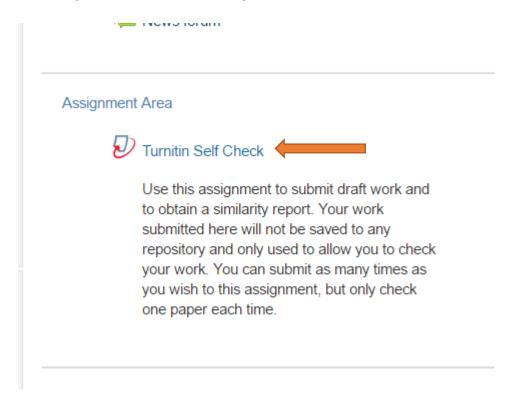
# <sup>r</sup> OpenStudentAccess

No enrolment key required.



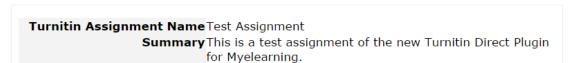
Step 3: Submit your assignment to the Turnitin Self Check submission area.

Click the assignment with the Turnitin Logo



Read the supplied instructions carefully and then click **My Submissions** tab to submit an assignment.

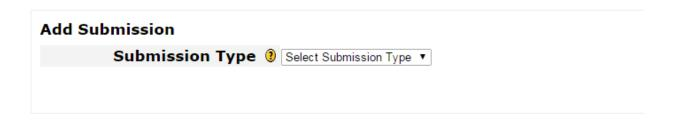
Summary



My Submissions

Assignment Part	Start Date	Due Date	Post Date	Max Marks
Part 1	3/11/14, 11:16	20/12/14, 11:16	25/12/14, 11:16	100

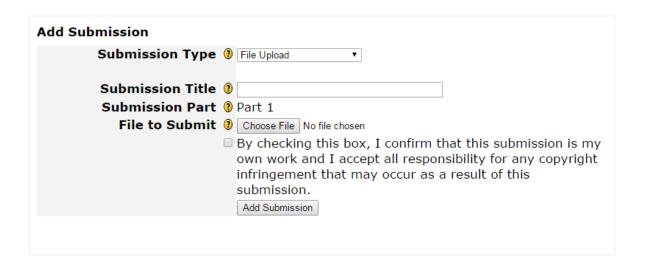
Step 4: Under the Add Submission option, use the dropdown box to choose a submission type. (File Upload is the most commonly used)



#### Step5: Complete the necessary submission details

Give your assignment submission a title, then use the **"Choose File"** button to browse your computer for your assignment file.

Then click the disclaimer checkbox before hitting the "Add Submission" button



Step 6: Your document will be uploaded with a confirmation status.

			C IZELLESIT OUDITIISSIOLIS						
earch: Show 10 ▼ entries									
First Previous 1 Next Last	Next Last Showing 1 to 1 of 1 entries								
Submission	Submitted	Similarity	Grade	Comments					
This is a test document  Status: Submission successfully uploaded to Turnitin.	3/11/14, 11:37	Pending	-/100	(0)	D	-			
First Previous <b>1</b> Next Last			Sho	wing 1 to 1 of	1 en	tries			

A digital receipt would be forwarded to your <u>student email address</u> and should retained as proof of submission in the event of any queries:

Dear Student Name,

You have successfully submitted the file "This is a test document" to the assignment "Test Assignment - Part 1 (Moodle 295xxxxx)" in the class "Turnitin (Moodle 000000)" on 09-Jun-2016 11:37AM. Your submission id is 47283xxxx. Your full digital receipt can be downloaded from the download button in your class assignment list in Turnitin or from the print/download button in the document viewer.

Thank you for using Turnitin,

The Turnitin Team

Please note that the similarity report can take **up to 48 hours** to be generated.

Your self-evaluation assignment in the generic Turnitin course will not be graded and you can resubmit as many different assignments as you would like.

**Note:** If you are using a <u>Turnitin Assignment in a Course that was setup by your lecturer</u>, you may be restricted in terms of the amount of times you are allowed to resubmit. In these cases, **please follow the directions on the specific assignments**.